



1952-54 Chevy Car Transmission Mount for Chevy Turbo 700 Auto-Overdrive Transmission (use transmission cushion set SS-0112)



Clamp side plates to the crossmember center as shown. Note: offset in forward-facing plate.



Center side to side with tabs against top crossmember lips. Make sure everything is straight, level and centered.

Important: Make sure plates line up with eachother.

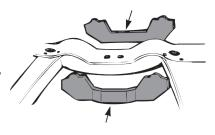


Weld front and rear plates in place.

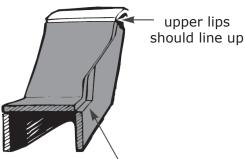
Out the exposed part of the original crossmember away as shown. It should now be level with the new plates.

5 Fit top mounting plate into place. Grind any interference or excess away. Rear of top plates and rear side plate should fit as shown for proper line up and welding. Upper lips should line up.

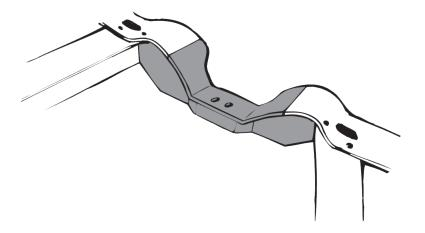
When fitting is done, clamp into place and finish weld.







Cut away shows correct joint alignment



www.chassisengineeringinc.com - (319) 643-2645 - Mon-Fri 8:30am-4pm © Chassis Engineering Inc.